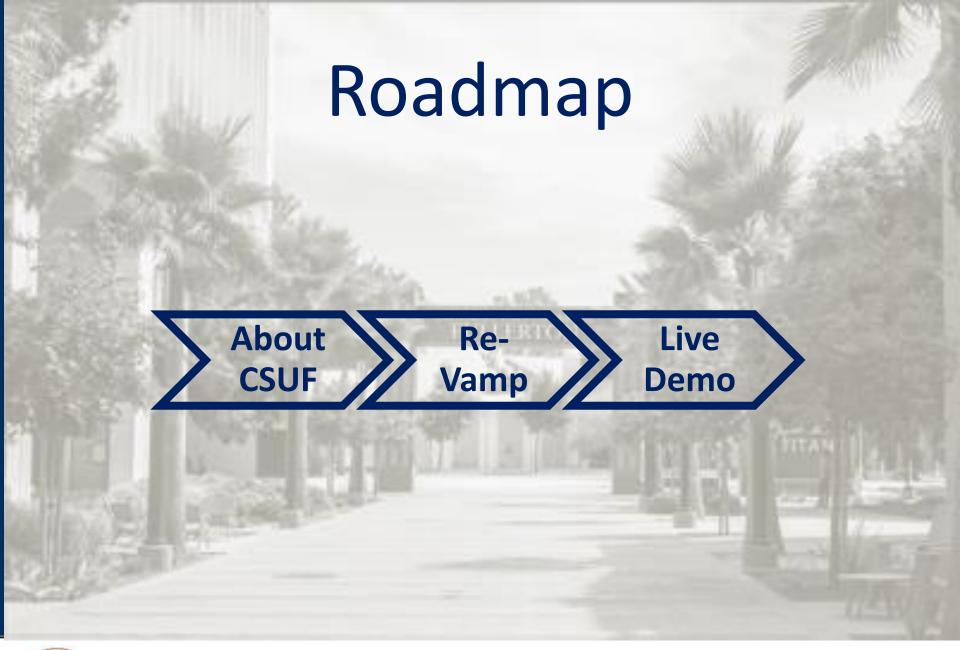


Court is now in session: How is our enrollment? 46th Annual CAIR Conference

Noha Abdou, Rohit Murarka, Su Swarat October 27, 2021





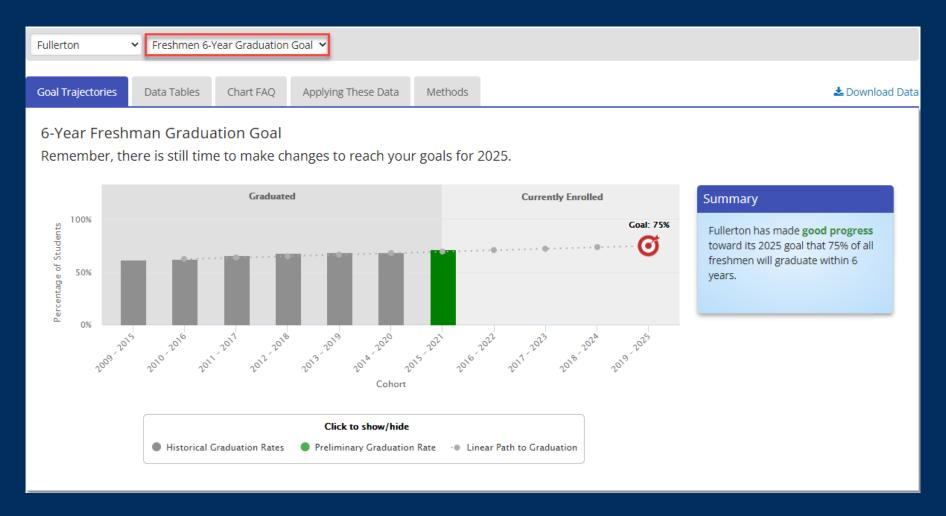


California State University, Fullerton

- Orange County
- 40,000+ students
- 117 degree programs
- 66% Receiving Financial Aid
- 32% 1st Gen to Attend
- Soaring Over CSUF



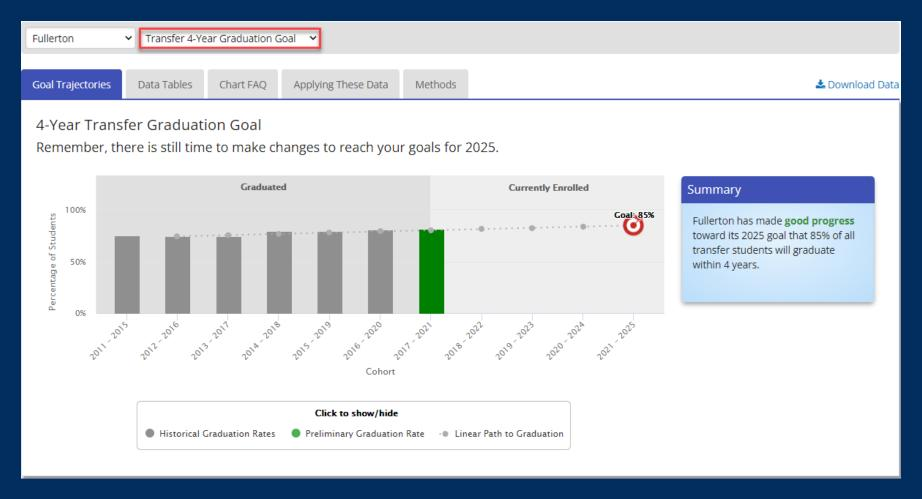
Graduation Initiative 2025



Reference: CSU Student Success Dashboard



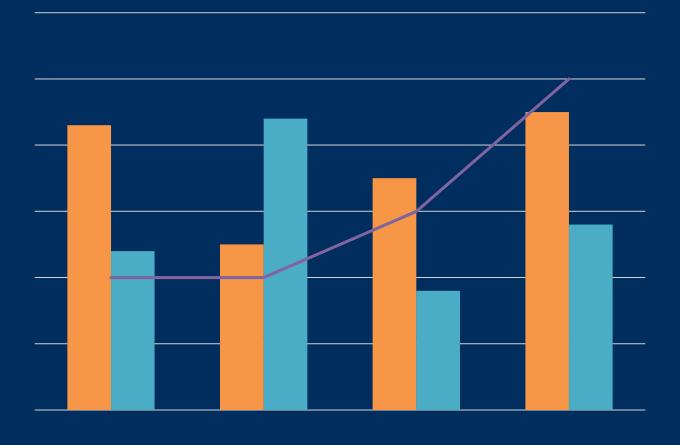
Graduation Initiative 2025



Reference: CSU Student Success Dashboard



Enrollment Questions from Leadership





⊕ When poll is active, respond at pollev.com/nohaabdou441 ∞ Text NOHAABDOU441 to 37607 once to join







Is Institutional Research under the Division of Information Technology or Academic Affairs on your campus?

Division of Information Technology

Division of Academic Affairs

Other



Start the presentation to see live content. For screen share software, share the entire screen. Get help at pollev.com/app



What are some of the enrollment-related questions that arise on your campus?



Start the presentation to see live content. For screen share software, share the entire screen. Get help at pollev.com/app



Enrollment Questions

How is our current term's enrollment compared to last term?

Did we meet our FTEs targets?

How many of our undergraduates are enrolled in 15 units or more?



Enrollment Questions

- How is our out-of-state / international student enrollment?
 - Are our continuing students enrolling at the same rate as last year?

6 How many seats are available in GE Area A.1?



Past Reports

Report ID: FULSR507.sqr Page: 1 of 4 Module: Student Records California State University, Fullerton FULSR053 - Enrollment Statistics Report Date: 07/19/2018 Report Time: 00:30:07 Proc Inst: 4578554

Fall 2018 Whole University

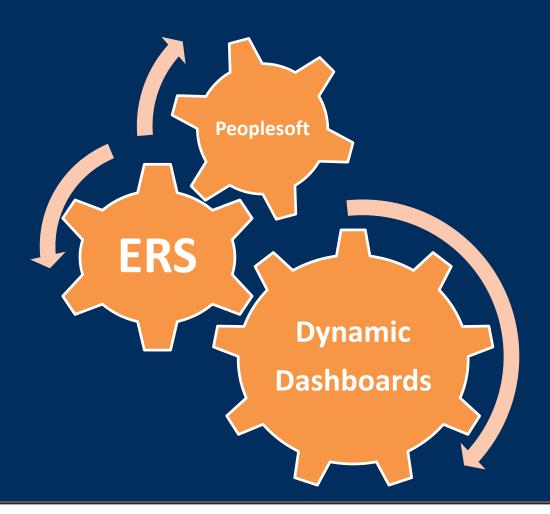
	Level St	Level Statistics		
Class Level Enrollment Status	Men	Women	Total	FTE
Freshman				
Continuing	546	843	1389	1091.40
First Time Student	1655	2353	4008	3853.26
Transfer	66	91	157	102.00
Transitory Student	16	44	60	45.66
SUBTOTAL	2283	3331	5614	5092 33
Sophomore				
Continuing	1590	2525	4115	3544.86
First Time Student	77	101	178	168.33
Returning Student	1	0	1	0.40
Returning Transfer	1	0	1	1.00
Transfer	3	3	6	4.86
SUBTOTAL	1672	2629	4301	3719.46
Junior				
Continuing	2780	3795	6575	5492.33
First Time Student	1	4	5	4.53
Returning Student	4	7	11	6.93
Returning Transfer	20	24	44	33.66
Transfer	852	1215	2067	1603.00
Transitory Student	1	0	1	0.20
SUBTOTAL	3658	5045	8703	7140.66
Senior				
Continuing	5689	6651	12340	9853.40
First Time Student	0	1	1	1.00
Returning Student	8	7	15	9.46
Returning Transfer	33	44	77	51.13
Transfer	177	241	418	303.73
Transitory Student	0	1	1	0.80
SUBTOTAL	5907	6945	12852	10219.53
Graduate				
Continuing	887	1235	2122	1038.86
First Time Student	360	563	923	540.46
rning Student	72		172	94

IR / IT Collaboration





Going Back to Drawing Board





Going Back to Drawing Board





Questions?



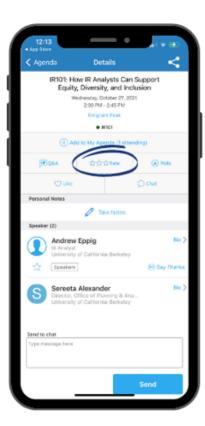
Don't forget to complete your session evaluations!



OPTION 01

Home - Feedback

- Navigate to the Home page
- Click on Feedback
- Select Session
 Feedback
- Select the name of the session that you attended



OPTION 02

Agenda - Session

- Navigate to Agenda on the bottom menu
- Select session name
- Click
 ተነታተ Rate

